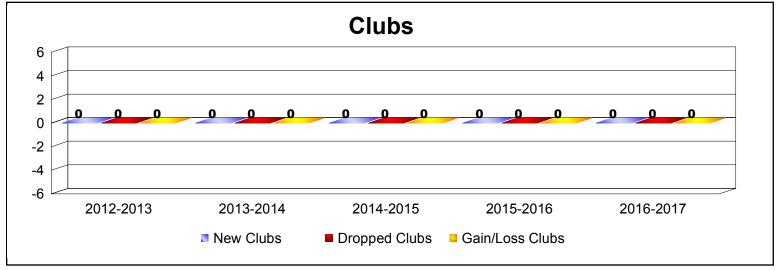
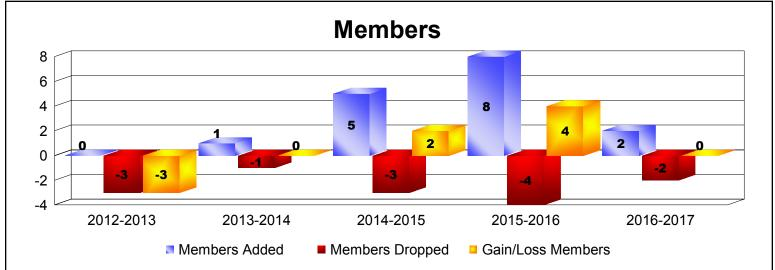
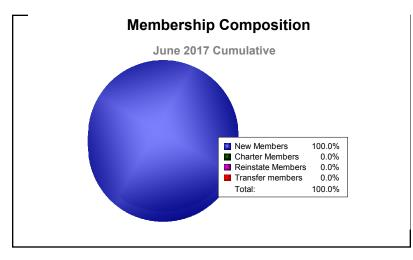
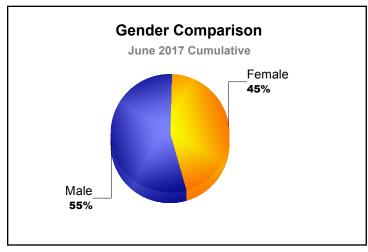
Year	New Clubs	Dropped Clubs	Gain/ Loss Clubs	New Members	Charter Members	Reinstate Members	Transfer Members	Total Member Added	Total Members Dropped	Gain/ Loss Members
2012-2013	0	0	0	0	0	0	0	0	-3	-3
2013-2014	0	0	0	1	0	0	0	1	-1	0
2014-2015	0	0	0	5	0	0	0	5	-3	2
2015-2016	0	0	0	8	0	0	0	8	-4	4
2016-2017	0	0	0	2	0	0	0	2	-2	0
Average	0	0	0	3	0	0	0	3	-3	1





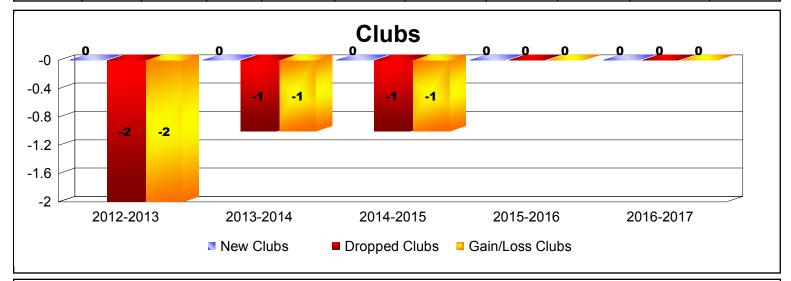


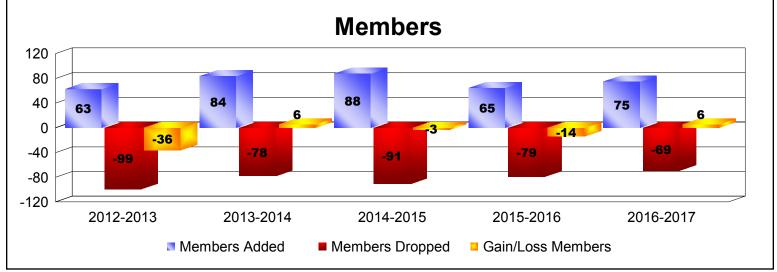


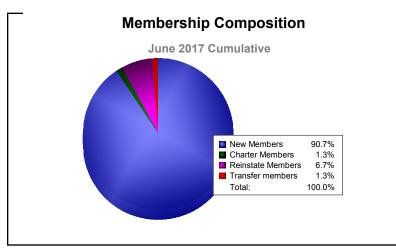
MBR0065 Page 1 of 2 7/21/2017 12:53:03PM

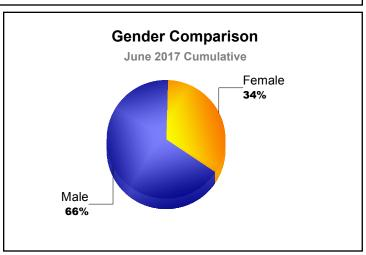
District U 3 QUEBEC As of June 2017 Cumulative

Year	New Clubs	Dropped Clubs	Gain/ Loss Clubs	New Members	Charter Members	Reinstate Members	Transfer Members	Total Member Added	Total Members Dropped	Gain/ Loss Members
2012-2013	0	-2	-2	60	0	0	3	63	-99	-36
2013-2014	0	-1	-1	77	0	2	5	84	-78	6
2014-2015	0	-1	-1	84	0	4	0	88	-91	-3
2015-2016	0	0	0	57	2	5	1	65	-79	-14
2016-2017	0	0	0	68	1	5	1	75	-69	6
Average	0	-1	-1	69	1	3	2	75	-83	-8









MBR0065 Page 2 of 2 7/21/2017 12:53:03PM